Single Family Issuer Training

Ginnie Mae Pooling Processes and Systems Training (Session 2)









SINGLE FAMILY VIRTUAL ISSUER TRAINING

PRESENTER

Wade Gayle, Bank of New York Mellon



PRESENTATION ASSISTANTS

James Lee, Bank of New York Mellon

Maribel Canaan, Bank of New York Mellon



AGENDA

Introduction
Ginnie NET: New Pool Processing Module
Ginnie NET: Certification Module
Pool Transfer System: Pool Transfers
Ginnie NET: Document Custodian Transfer Requests





Working in Ginnie*NET*New Pool Processing Module









Accessing GinnieNET

Pool Import/File Layout

Apply Ginnie Mae Edits

Host Communications/Pool Submission

Report/Forms

Common Errors


FAQs

GinnieNET On The Web Issuer Single Family Training Guide



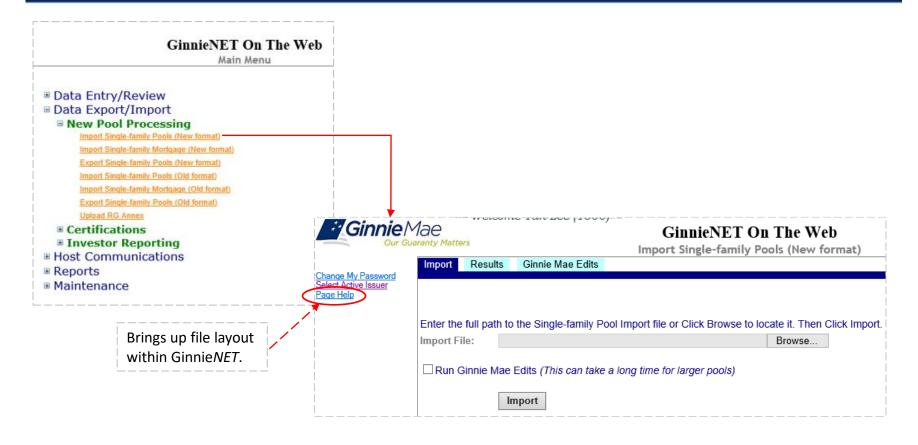
ACCESSING GINNIENET VIA MGM Knowledge Center [№] Communities ∨ Bookmarks @ Edit **Applications** RFS **IPMS** Other Applications Bloomberg eNOTE GinnieNET eMBS FHA Connection GEMS FHA Website Fitchratings Ginnie Mae HUD PDD Validation Tool **HUD Locator** Issuer Calendar Verify Role Assignment MBS - DD MBS - GA MBS - MDS MBS Guide Pay.gov VA - HUD VALERI

- 1. From any screen in the MGM portal, select the **Tools** dropdown at the top of the screen.
- Then navigate to GinnieNET under Other Applications.





GINNIENET POOL IMPORT / FILE LAYOUT



GinnieNET Single Family Import File Layouts



POOL IMPORT STATUS










GINNIENET ON THE WEB SYSTEM DEMONSTRATION





POOL ISSUANCE AND DELIVERY

The <u>GinnieNET On The Web Issuer Single Family Training Guide</u> provides instructions for using the New Pool Processing module. You may use the Guide online or download it as a pdf file.



In the Table of Contents click the section, figure, or table number provided to access a topic listed below.

Topic/Procedure	Section/Figure/Table	Page #
Obtain & Activate SecureID Token	Section 2 SecurID Token	Page 3
Log In to GinnieNET	Section 3 Security Administration, 3.1 Logging in to Ginnie NET	Page 5
Single Family Pool Details	Table 5: 11705 Screen Elements	Page 25
GinnieNET Single Family Pools Detail	Table 6: 11705 Screen (Form Elements)	Page 29
Ginnie NET Single Family Mortgage Details	Table 7: 11706 Screen (Form Elements)	Page 35
View Master Agreement Record	Section 4.1 Master Agreements	Page 17
	Figure 21: GinnieNET Master Agreements Screen	Page 18
Final Certification	Section 6.1: Final Certification	Page 68
Pool Submission	Section 8.4 Issuer Communications – Pool Submit	Page 101



Break









APPLY GINNIE MAE EDITS

- ✓ Ginnie Mae Edits must be passed before a pool can be posted to the Network.
- ✓ This function checks the pool and mortgage data against Ginnie Mae MBS Guide requirements.
- ✓ If there are errors, individual records must be corrected and Ginnie Mae Edits must be applied again.
- ✓ A pool is not available for transmission to the Network until it passes all Ginnie Mae Edits.





GinnieNET On The Web Issuer Single Family Training Guide

Section 5.12 Apply Ginnie Mae Edits, Page 65



SELECT POOLS FOR APPLYING EDITS





GinnieNET On The Web Issuer Single Family Training Guide

Apply Ginnie Mae Edits for Single Family Section 5.12: Steps 1 – 3, Page 65

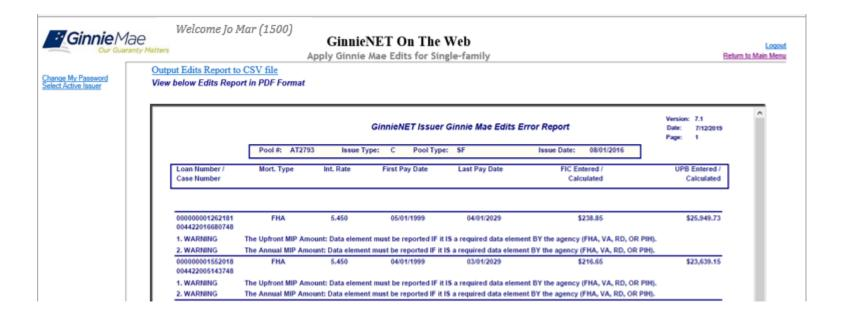
Figure 77: Certification and Agreement, Page 65

Select Pools for Applying Edits
Section 5.12: Steps 4 – 5, Page 66

Figure 78: Apply Ginnie Mae Edits Screen, Page 66



GINNIE MAE EDITS REPORT



GinnieNET On The Web Issuer Single Family Training Guide

Error Messages

Section 5.13: Error Messages, Page 66

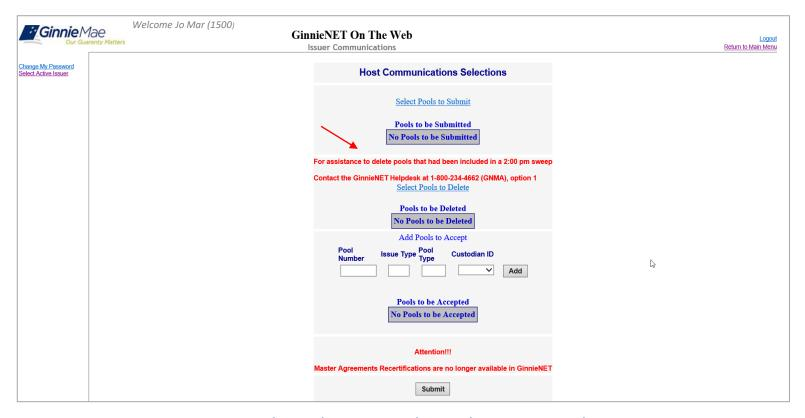
Table 22: Ginnie Mae Edit Report Error Messages, Page 67

Ginnie Mae Edits Report

Figure 80: Apply Ginnie Mae Edits Screen: Ginnie Mae Edit Error Report, Page 67



GINNIENET POOL SUBMISSIONS – HOST COMMUNICATIONS

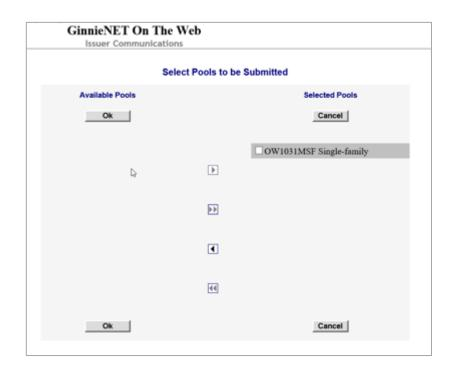


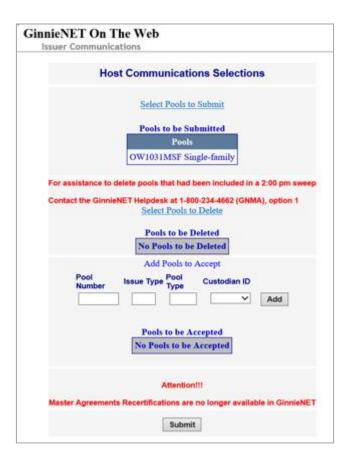
GinnieNET On The Web Issuer Single Family Training Guide

Section 8.4 Issuer Communications – Pool Submit, Page 101



GINNIENET POOL SUBMISSIONS – HOST COMMUNICATIONS







GINNIENET POOL FORMS AND REPORTS

GinnieNET On The Web Main Menu ■ Data Entry/Review ■ Data Export/Import ■ Host Communications **■** Reports **■ New Pool Processing** Schedule of Subscribers - 11705 Schedule of Pooled Mortgages - 11706 Schedule of Pooled Mortgages with data - 11706 Schedule A of Serial Note Pools Certification and Agreement - 11711B **Bond Finance Pool Certification** Bond Finance Pool Consolidation Certification Master Agreement Certification **■** Certifications Investor Reporting **■ Common** ■ Maintenance

GinnieNET On The Web Issuer Single Family Training Guide

Section 9 Reports: 9.1 New Pool Processing, Page 132



COMMON GINNIENET ERRORS

- ✓ Incorrect Maturity Date on the Pool Details Screen
 - Cross Check Latest Last Pay Date of Loans with Pool Maturity Date.

Update Maturity Date on the Pool Details Screen.

- ✓ Subscriber Total Position does not equal the Pool
 Amount
 - Cross check total position entered on the Subscriber
 Screen with the total Pool Amount (Pool Details Screen).



Update the Subscriber Position Amount(s).

- ✓ Cannot Submit Pool On Host Communications
 - Must apply Ginnie Mae Edits prior to submitting pool.

SUGGESTION

Check pool status on Pool Details Screen to ensure status reads 'Passed Edits'.



FAQs

1. My Pool was Issued and I need to pull it back. Who do I contact?



Please contact your Ginnie Mae Account Executive for guidance.



2. I need to adjust my delivery Instructions and my pool was submitted/Certified.

Please call Ginnie Mae Customer Support at 1-833-GNMA HELP / 1-833-466-2435.

3. What are the cut off times for New Pool Submissions?

Refer to the <u>Pool Dates Calendar</u> on the Ginnie Mae website for reporting deadlines and events specific to Issuers.






BREAK











Ginnie*NET* **Certification Module**










Initial Certification (Document Custodian Process)
Request for Release of Documents (11708)
Final Certification/Recertification
Knowledge Check



ACCESSING GINNIENET VIA MGM Knowledge Center [№] Communities ∨ Bookmarks @ Edit **Applications** RFS **IPMS** Other Applications Bloomberg eNOTE GinnieNET eMBS FHA Connection GEMS FHA Website Fitchratings Ginnie Mae HUD PDD Validation Tool **HUD Locator** Issuer Calendar Verify Role Assignment MBS - DD MBS - GA MBS - MDS MBS Guide Pay.gov VA - HUD VALERI

- 1. From any screen in the MGM portal, select the **Tools** dropdown at the top of the screen.
- Then navigate to GinnieNET under Other Applications.

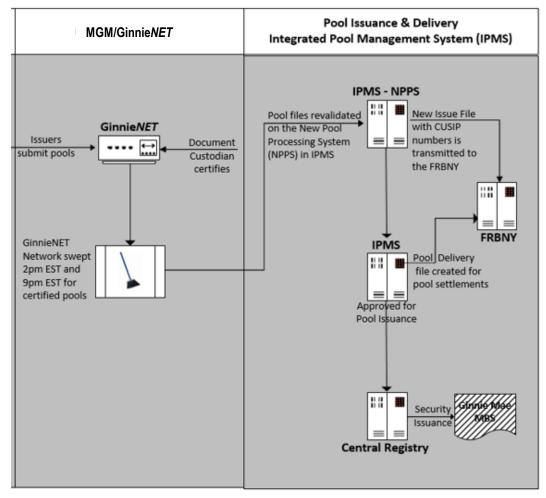




DOCUMENT CUSTODIAN INITIAL CERTIFICATION

✓ When the pool has been submitted to the GinnieNET network, the Document Custodian must certify the pool.

- ✓ GinnieNET sends an e-Notification to the Custodian advising that there is a pool awaiting certification.
- ✓ The Custodian completes the certification in GinnieNET. This initiates the pool processing timeline.





DOCUMENT CUSTODIAN INITIAL CERTIFICATION CERTIFY / REJECT







GinnieNET On The Web Issuer Single Family Training Guide

Section 8.8 Certifications Communications, Page 112
Section 8.8.1 Link Options, Table 38: Certifications Communications Menu Options, Page 112



HUD 11708 – REQUEST FOR RELEASE OF DOCUMENTS





GinnieNET On The Web Issuer Single Family Training Guide

Section 6.7 HUD 11708 Request for Release of Documents Screen, Page 85



GINNIENET FINAL CERTIFICATION AND RECERTIFICATION

Final Certification

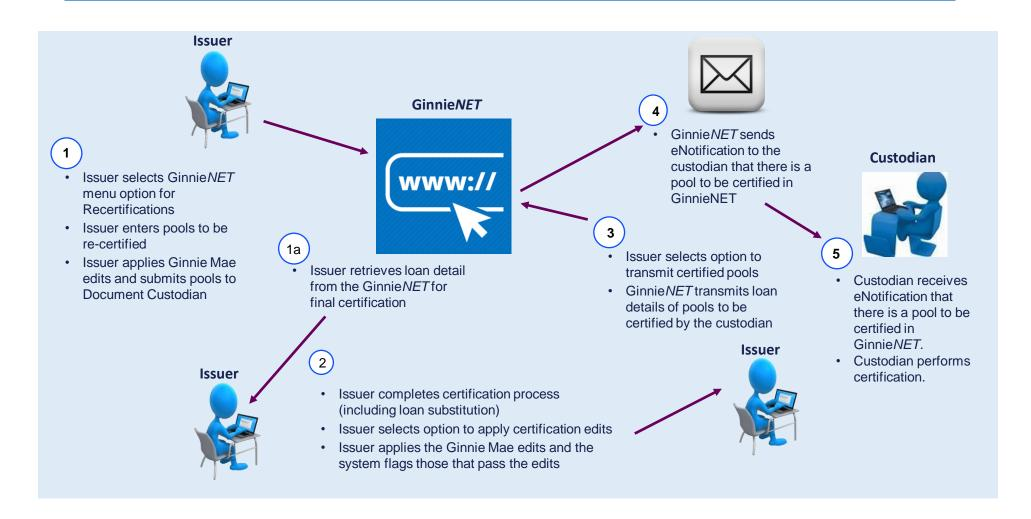
Once a new pool is issued, the issuer is required to perform a Final Certification which must be completed no later than 12 months after the issue date of the related securities.



If there is an Issuer Portfolio Transfer or Document Custodian Transfer, the Issuer of record is required to submit a Recertification for all affected pools 12 months from the Effective Transfer Date to Ginnie Mae.


✓ All Recertifications are on a pool level and are to be submitted via Ginnie*NET*.

GINNIENET FINAL CERTIFICATION AND RECERTIFICATION PROCESS FLOW






GINNIENET ON THE WEB SYSTEM DEMONSTRATION





GINNIENET – POOL RETRIEVAL FOR FINAL CERTIFICATION

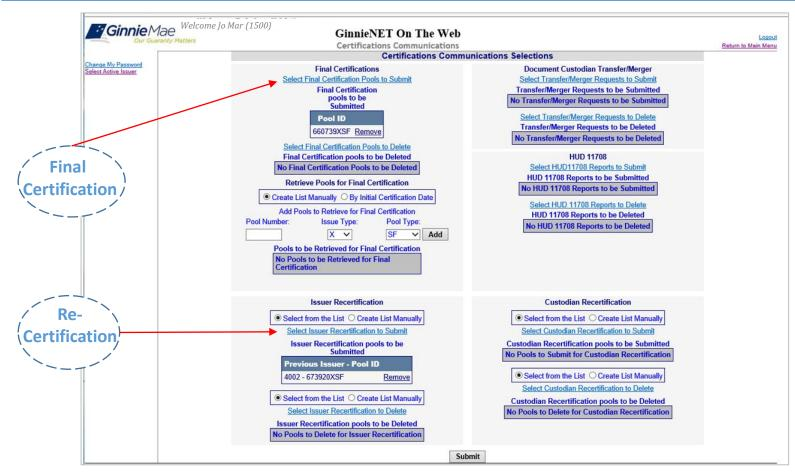
GinnieNET On The Web Issuer Single Family Training Guide Section 6.1 Final Certification, Page 68







FINAL CERTIFICATION / RECERTIFICATION



GinnieNET On The Web Issuer Single Family Training Guide

Section 8.8.4 Recertification, Page 113



Knowledge Check



Polling Questions:



SINGLE FAMILY VIRTUAL ISSUER QUESTIONS & ANSWERS





Resources









RESOURCES

Manuals, QRCs, FAQs

MyGinnieMae Organization Administrator Guide

https://www.ginniemae.gov/issuers/issuer_training/Documents/mgm_orgadmin_userguide_102018.pdf

MyGinnieMae End User Guide

https://www.ginniemae.gov/issuers/issuer_training/Documents/%E2%80%8Cmyginniemae_end_user_guide.pdf

Master Agreements Management System (MAMS) Guide

https://www.ginniemae.gov/issuers/issuer_training/Documents/Master_Agreements_Management_System.pdf

Commitment Management Application Issuer Guide

https://ginniemae.gov/issuers/issuer_training/Documents/Commitment_Management_Application.pdf

Request Pool Numbers Application Issuer Guide

https://ginniemae.gov/issuers/issuer_training/Documents/Request_Pool_Numbers_Application.pdf

Government National Mortgage Association Systems Access Forms

https://ginniemae.gov/issuers/program_guidelines/MBSGuideAppendicesLib/Appendix_III-29.pdf



RESOURCES

Manuals, QRCs, FAQs (continued)

MyGinnieMae Quick Reference Card

https://www.ginniemae.gov/issuers/issuer_training/Documents/myginniemae_login_qrc.pdf

Master Agreements Quick Reference Card.

https://www.ginniemae.gov/issuers/issuer_training/Documents/Master_Agreements_QRC.pdf

Commitment Management Quick Reference Card.

https://www.ginniemae.gov/issuers/issuer_training/Documents/Commitment_Management_QRC.pdf

Request Pool Numbers Quick Reference Card

https://www.ginniemae.gov/issuers/issuer_training/Documents/Request_Pool_Numbers_QRC.pdf

RSA SecurID Quick Reference Card

https://ginniemae.gov/issuers/issuer_training/Documents/RSA_QRC.pdf

